## Infographic University of Babylon

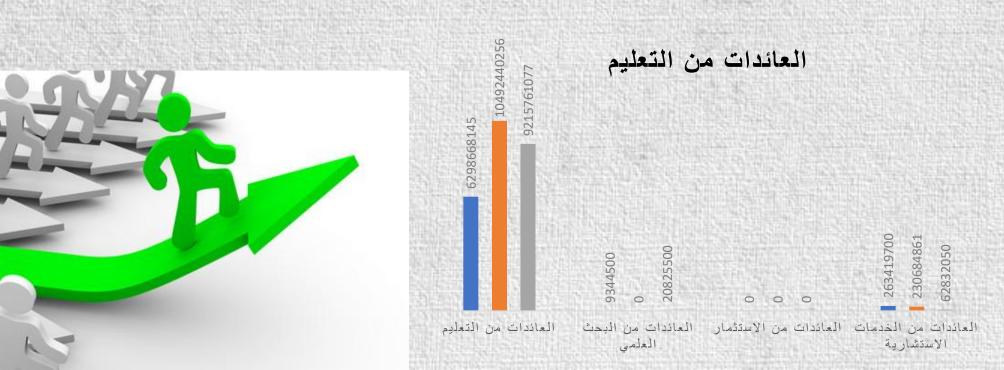




## **Annual Income**

2017	2018	2019	2020	2021	Data	No.
9215761077	1049244025 6	6298668145	8473263717	2279031049	Education	1
20825500	0	9344500	0	25028000	scientific research	2
0	0	0	56416920	9109450	Investment	3
62832050	230684861	263419700	476336000	347600500	Consulting	4





2017	2018	2019	2020	2021	Data	No.
22815	24240	26751	31248	29977	Number of Students (undergraduates, postgraduate)	1
Female (9009)MALE (13806)	(9571)Male (14669)Female	female (11042) MALE (15709)	(18142)female (13106)male	(12105)Male (17872)Female	Number of Students By Gender	2
20209	21303	23353	27367	26839	Number of Undergraduates Students	3
2606	2937	3398	3881	3138	Number of postgraduate Students	4
16701	17521	19035	22293	20847	Number of Undergraduates Students lives in Babel	5
3508	3782	4318	5074	5968	Number of postgraduate Students lives outside Babel	6
	A STREET		9	24	Number of International Students	7
(5407) undergraduates (1092) postgraduate	undergraduates (6306) 1040)postgraduate (	(6516)undergraduates (1182) postgraduate	(1600) postgraduate (9622)undergraduates	6564	Total Number of Accepted Students	8
(1430)MSc (797)PhD Higher (20399)BSc (189)Diploma	(735)PhD (1238)MSc Higher (22027)BSc (240)Diploma	( 2089)MSc (1007)PhD Higher ( 23353)BSc (302)Diploma	Diploma 27367)BSc (2351)MSc (1265)PhD (265)	Msc (1130)PhD Higher (1833) (175)Diploma (26839)Bsc	Number of current students by doctorate, master's, bachelor's, and higher diploma	9
5914	5523	5546	7227	6023	Total Number of graduate	10
BSc (385)MSc (126)PhD Higher Diploma (5306) (97)	(145)PhD (373)MSc Higher (4898)BSc (107)Diploma	BSc (372) MSc (147) PhD Higher Diploma (4932) (95)	Higher Diploma (5958)BSc (763)MSc (297)PhD (209)	(297)PhD Higher (763)MSc Bsc (209)Diploma (4754)	Number of current students by doctorate, master's, bachelor's, and higher diploma	11







2017	2018	2019	2020	2021	Data	No
1998	2016	2079	(531+2081) 2612	2270	Total Number of Faculties	1
(712) Female (1286) Male	(1301) Male (715) Female	(1313) Male (766) Female	(1295)Male (790)Female	(1295)Male (804)Female	Number of Faculties by Gender	2
1998	2016	2079	2081	2099	Number of Full time of Faculties	3
108	210	229	531	171	Number of foreign Lectures	4
		-	4	1	Number of Internationals Lectures	5





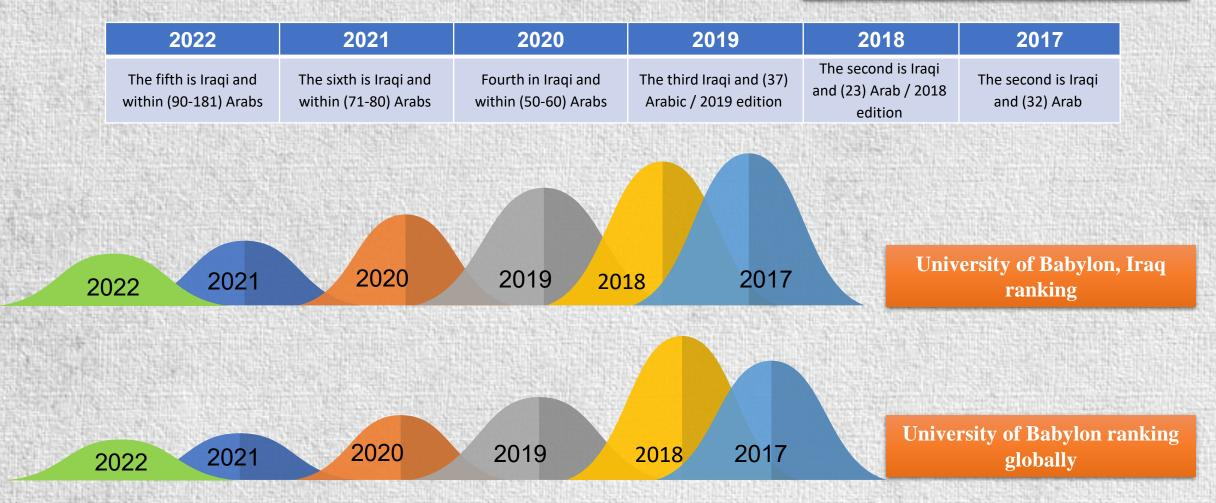
	2017	2018	2019	2020	2021	Data	No.
Part of the second second	10	11	11	13	12.7	The percentage of students per teacher	1

#### The percentage of students per teacher






#### British QS Ranking by Arab region

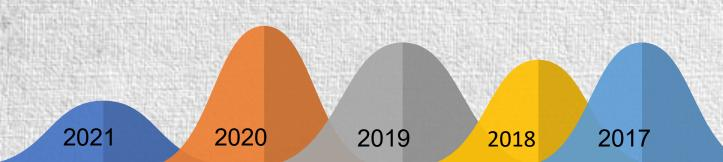


#### **RUR Russian Global Universities**

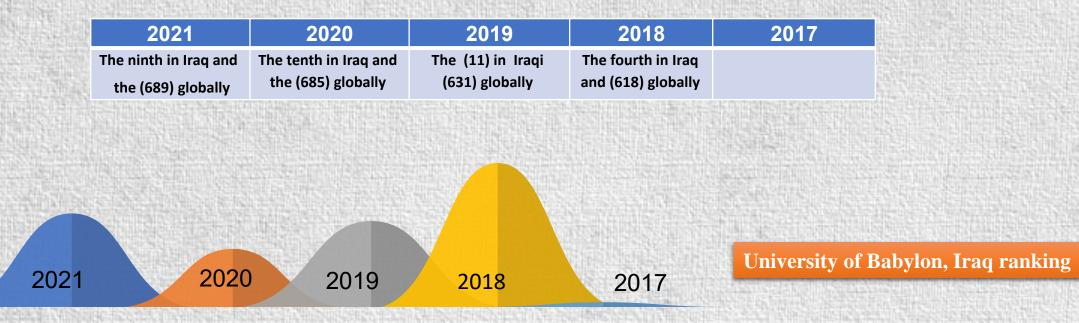
2021	2020	2019	2018	2017
The ten in Iraq and (768) globally	The seventh in Iraq and (753) globally	The eighth in Iraq And 756 globally	The fourth in Iraq and (767) globally	The second in Iraq and (756) globally / the second and third editions, while it was the first in the first



#### University of Babylon, Iraq ranking



#### **RURa. Natural science**






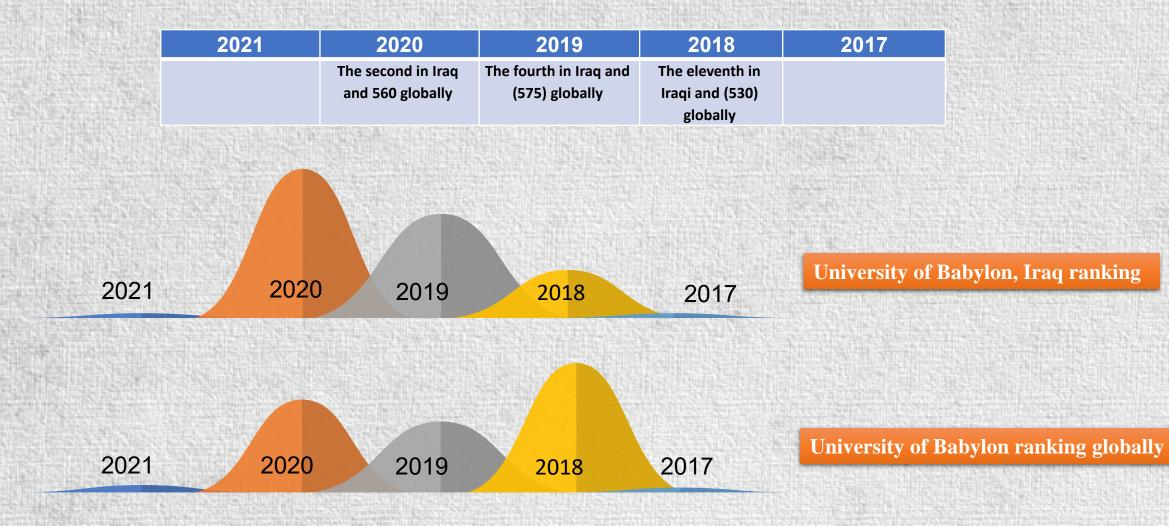
#### **RUR b. Technical science**

2021	2020	2019	2018	2017
Five place in Iraq And	Third place in Iraq	The Third in Iraq		
(551) globally	And (487) globally	Rank (511) globally		

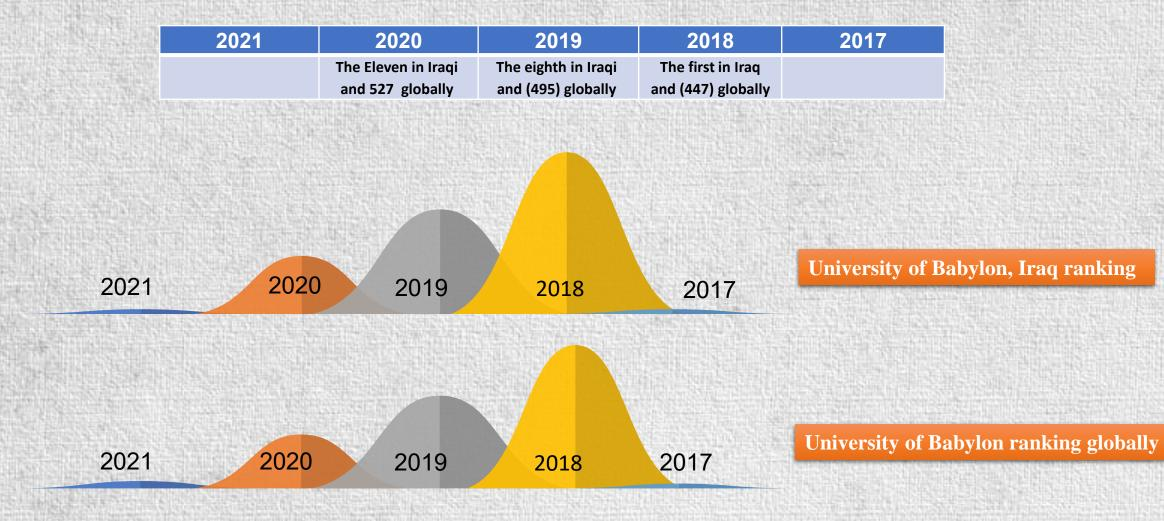
#### University of Babylon, Iraq ranking



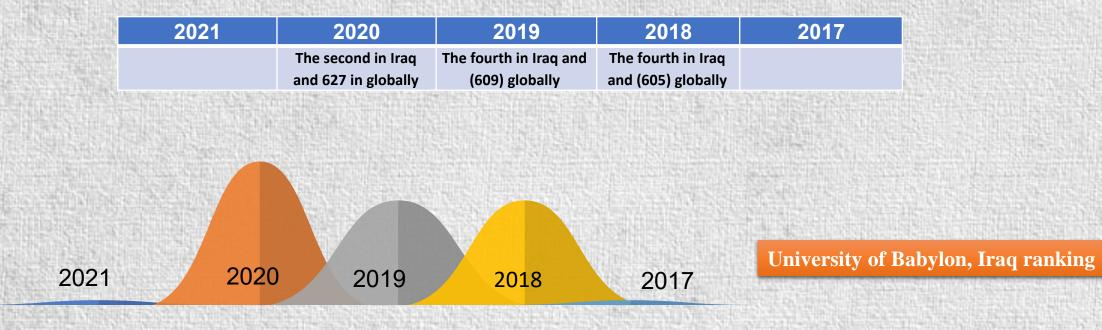
#### **RURc. Life science**



#### **RURd.** Medical science

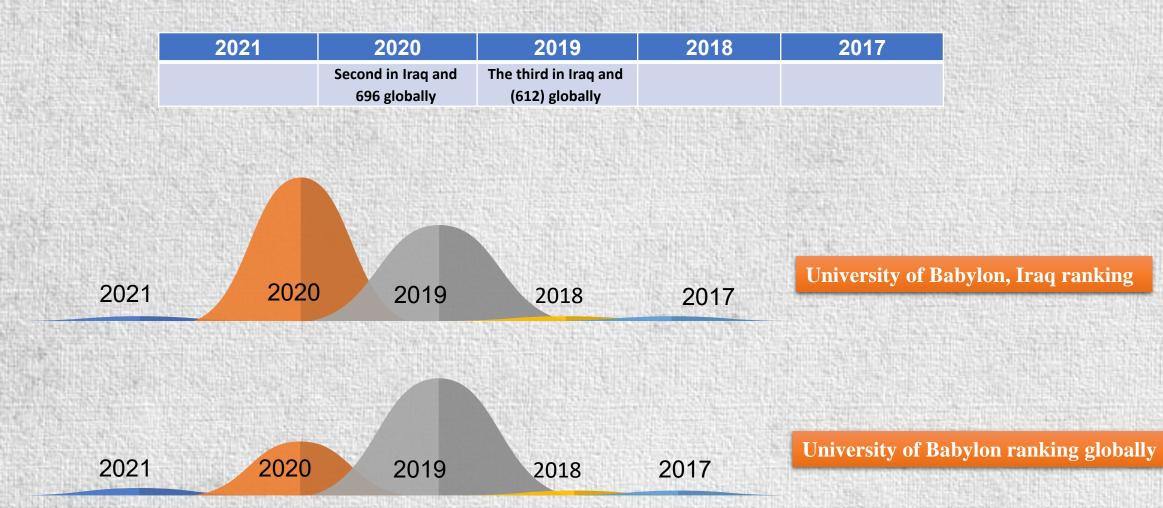


#### **RURe. Humanities science**

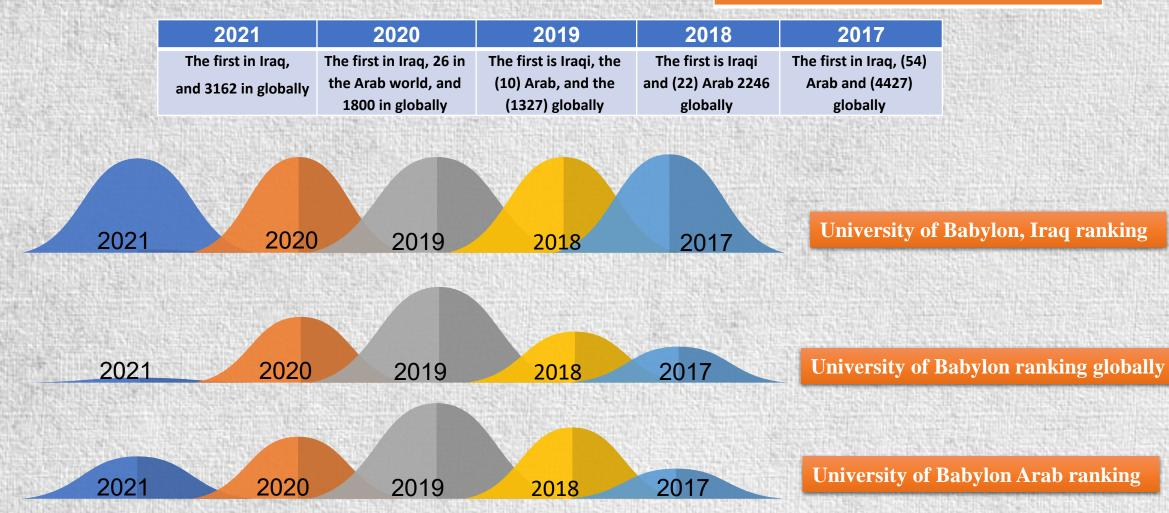




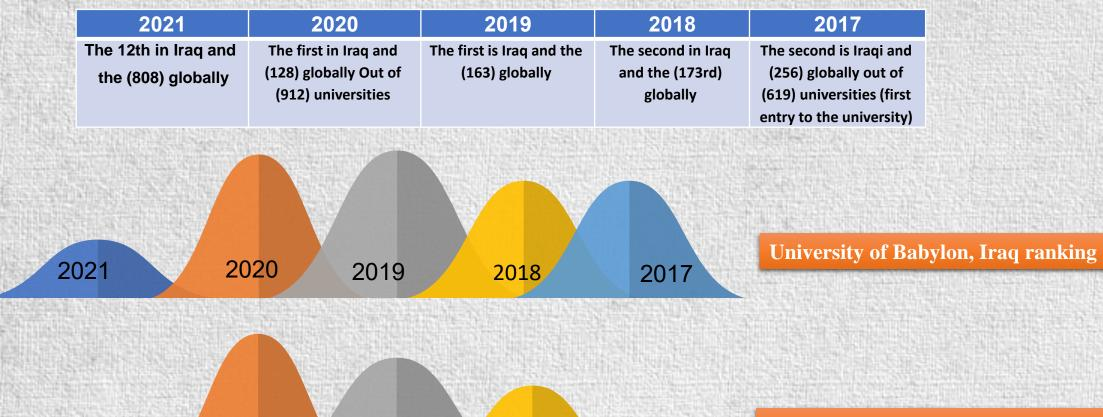
#### **RURf. Social science**



#### 4icu (Uniranking)

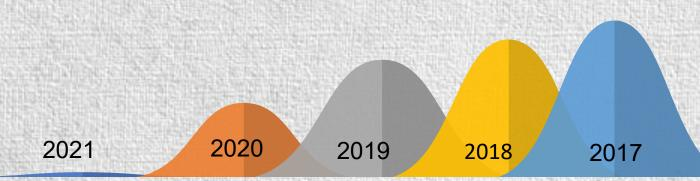


#### **UI Green Metrics Indonesian**




#### Scimago (SIR)

2021	2020	2019	2018	2017
	The eighth Iraqi and	The third is Iraqi and	The second in Iraq	the first in Iraq and
	794 globally	(718) globally	and (695) globally	(637) globally





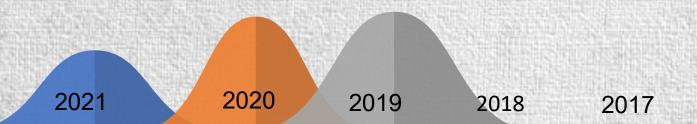


### THE (World University Ranking) Impact and

Innovation

2021	2020	2019	2018	2017
The Third in Iraq and the (800-601) globally	The first in Iraq and the (401-600) globally	First in Iraq, sixth in the Arab world, and (101-200) globally		

2018



2019

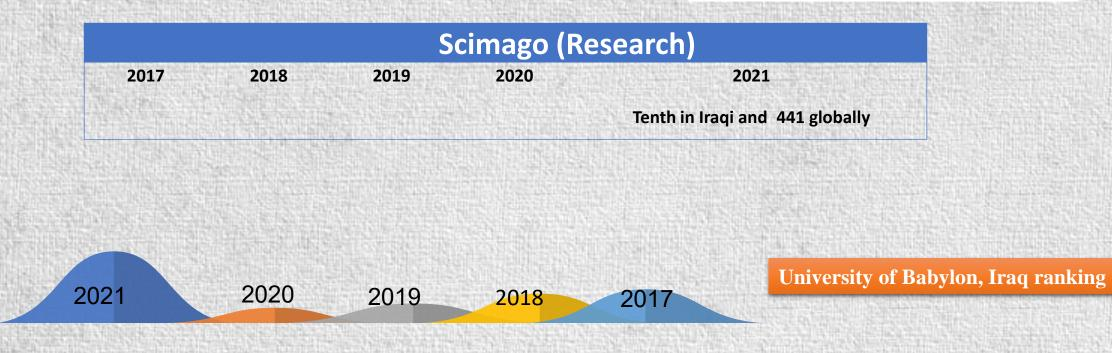
2020

2021

#### **University of Babylon, Iraq ranking**

2017

#### Scimago (Research)



2021 2020 2019 2018 2017

#### Scimago (Innovation)

			Scimago	(Innovation)	
2017	2018	2019	2020	2021 the 11 <sup>th</sup> in Iraq & (524) Globally	2022

# 2021 2020 2019 2018 2017

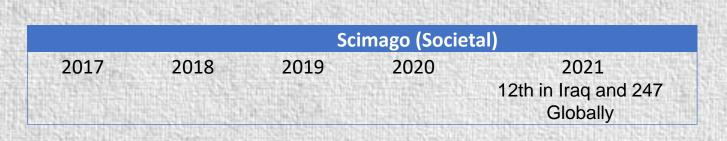


#### University of Babylon, Iraq ranking

#### University of Babylon ranking globally

2021





2019

2021

2021

2020

#### **University of Babylon, Iraq ranking**

2020 2019 2018 2017



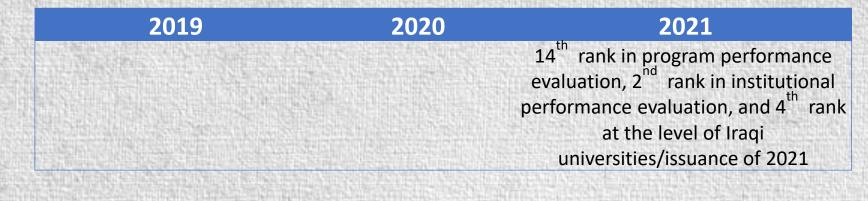
#### The Arab University Ranking



#### University of Babylon, Iraq ranking

 2021
 2020
 2019
 2018
 2017
 University of Bab

#### Iraqi Ranking of Universities



#### **University of Babylon, Iraq ranking**

2021 2020

2021

2019 2018

2019

.8 2017

2018

2017

University of Babylon ranking globally

2020